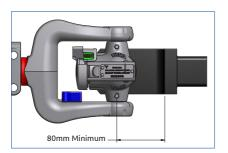
FITTING INSTRUCTIONS XO COUPLING

- 1. Use four 4"(l) x ½" bolts to attach the coupling to the drawbar (recommended Ark Part No. CMB44B).
- 2. Bolts should be fastened with either nyloc nuts or plain nuts with spring washers.
- Bolts should be of an appropriate length to ensure 100% thread engagement of the nut. At least one full thread must protrude past the nut. The mounting bolts for the coupling DO NOT exceed 90nm of torque on each bolt.
- OFFROAD

 SERIES
- 4. Ensure that the coupling is used with a 50mm tow ball with round shoulder only. No other size ball is suitable for use with the coupling, the Tow ball must comply with AS4177.2-2004 (recommended Ark 50mm Tow Ball supplied with Ark XO Coupling).
- 5. Check that the there is enough clearance on the tow hitch refer to diagram below. Some towbar designs are not compatible with the off-road coupling.

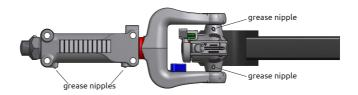




6. If there is not enough clearance as indicated in the above diagram, you can invert your hitch if your trailer level allows - See diagram below.

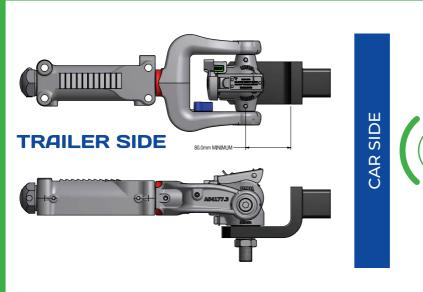


Grease the shaft by pumping multi purpose grease into the grease nipples at the front and rear of the body until a small amount of grease appears from each end of the shaft.



8. If travelling off road, do not use load leveling devices with your off road coupling. The off-road coupling is designed for applications which require a large amount of articulation and may interfere with load levelling devices.





CORRECT FITTING

